

ZENAIR LTD, HURONIA AIRPORT, MIDLAND, ONTARIO, CANADA L4R 4K8 TEL:(705) 526-2871 - FAX:(705)526-8022

SERVICE LETTER / NOTIFICATION – July 28, 2020

<u>Issue Date</u> July 28, 2020, Rev. 0

<u>Subject/Purpose</u> Control surface clearances

<u>Affected Models</u> All aircraft – CH designs

Compliance Time Before next pre-flight inspection

Inspection Frequency On-going

Background

A Zenith Aircraft customer reported that his Cruzer – CH750 elevator was interfering with the tip rib. "I chose to leave a very small gap, and now due to a slight expansion, the plastic tip rib rubs on one side of the elevator. If I would have left a 'normal' size gap, it would be a non-issue".

Subject/Purpose


Confirm that flight surfaces when deflected move freely, without interference.

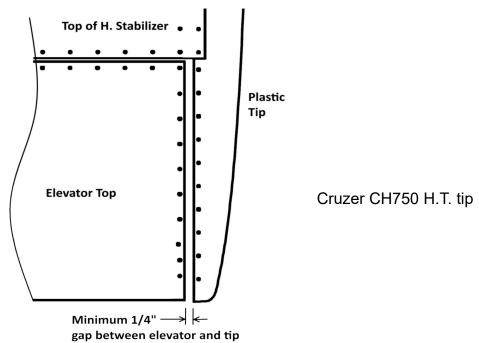
Fix from customer – Cruzer CH750

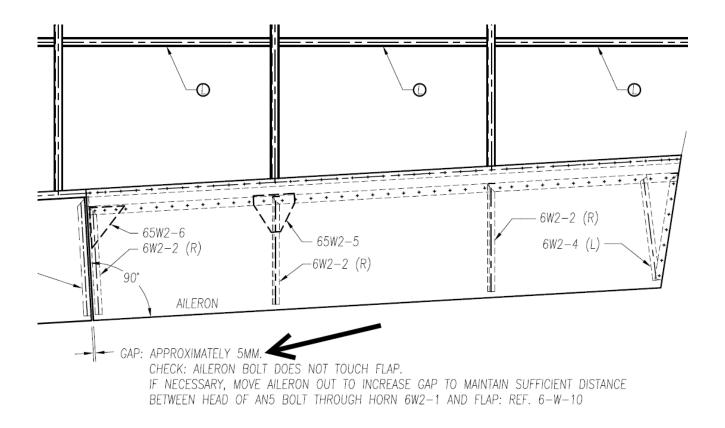
"For my fix, I chose to drill out the rivets from the aft edge of the stab back towards the tip. Then I moved the rib over slightly and drilled new holes. Then just trimmed the edge of the plastic tip to make a larger gap".

Inspection

Confirm that flight surfaces when deflected move freely, without interference, that there is adequate clearances, that the control cables are properly tightened and that there is no "play" in them. To check for play in the control surfaces, have someone hold the control stick tightly – centred. At the control surface, try moving it. There should not be any "play". This requires 2 people.







Above is from the Zodiac 650 drawings. A 5mm gap (about 3/16") is recommended between the aileron and the flap.

For additional informational, please contact Zenair Ltd.

ZENAIR LTD, HURONIA AIRPORT, MIDLAND, ONTARIO, CANADA L4R 4K8 TEL:(705) 526-2871 - FAX:(705)526-8022